

System description

The MagTest System is a system to generate magnetic fields and to perform tests regarding the susceptibility against magnetic fields in accordance with MIL-STD-461E (RS101), MIL461F, ISO 11452-8, EN 55103-1/2, EN 61000-4-8, SAE J1113-22 and other military or civil standards. Most automotive manufacturers have derived their own standards, among them: Peugeot Citroen B217110, Renault 36 - 00 - 808, Ford ES-XW7T-1A278-AC and many others.

A further application is the calibration of magnetic loop antennas or sensors.

Main Components

The system consists of the following components:

- A function generator as signal source
- A power amplifier
- A shunt
- A field generating device like a radiating loop or a pair of Helmholtz
- In some cases a monitoring loop
- An RMS-Voltmeter



Technical data

Frequency range: 10 Hz - 150 kHz

Magnetic field strength level: More than 1000 A/m for 10 Hz < f < 1kHz in a single axis Helmholtz

coil system

DuT size Depending on selected Helmholtz coils and level and homogeneity

requirements, typical 20x20x20 cm.

Toellner TOE 7761, HP 8165A, HP 3314A, R&S AFG, Agilent Function generators:

33210A, Agilent 33220A are readily integrated in menus, all other models can easily be integrated by editing a text file. The function

generator must be equipped with a GPIB interface.

Power Amplifier: Modified audio amplifier 10 Hz -150 kHz, 2.5 kW

Voltmeter: R&S URE3, R&S HMC 8012, Keithley 2000, HP 3478A, Datron 1061,

> Agilent 34401A are readily integrated in menus, all other models can easily be integrated by editing a text file. The voltmeter must be equipped with a GPIB interface and should be capable of true RMS

measurements in the whole frequency range...

Power supply: All devices are available for 230 Vac 50 Hz or for 100-110 V ac 60 Hz,

the amplifier needs single phase power e.g. 230 V 16 A ac 50 Hz, it can be easily switched to Japanese or US power supply conditions. The shunt resistor provides impedance matching for the amplifier and

Shunt resistor

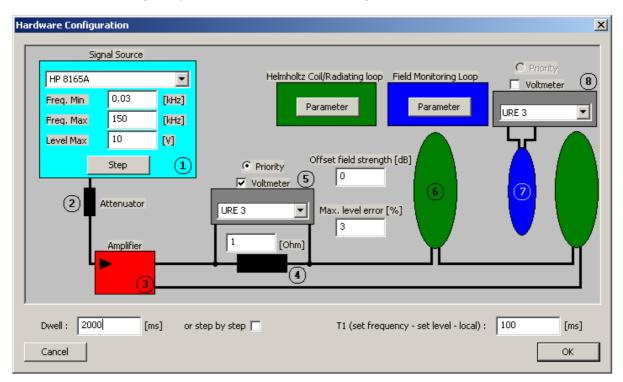
allows measuring a voltage drop to calculate the current. The shunt can be switched between three values: 0.25 Ohm, 0.5 Ohm and 1.0

Ohm by two bridges. The max. power dissipation is 1 kW.

A Windows PC or Laptop with GPIB interface. Computer requirements

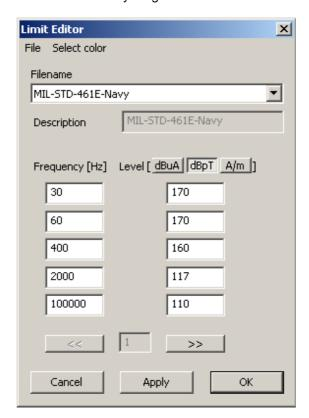
Hardware configuration

The software can easily be operated; the hardware can easily be selected from menus:



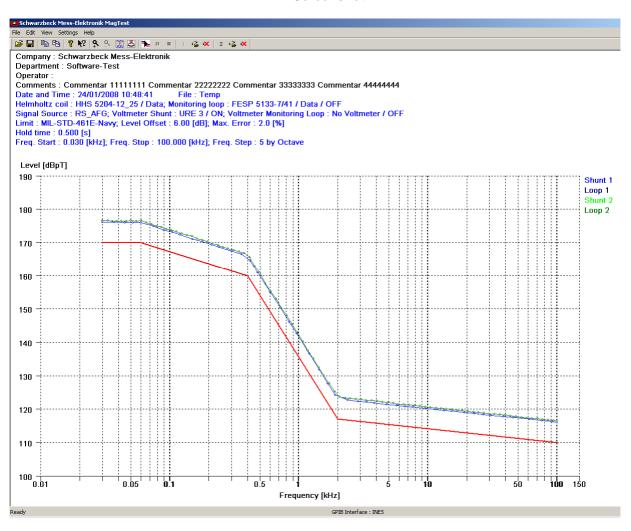
Limit Editor

Limits can easily be generated and edited:





Screenshot:



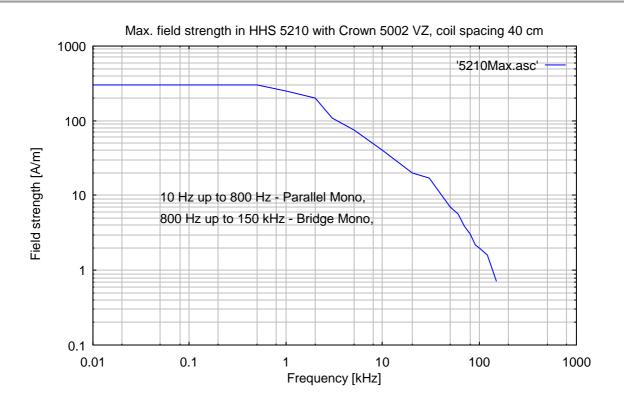
Interchangeability of components

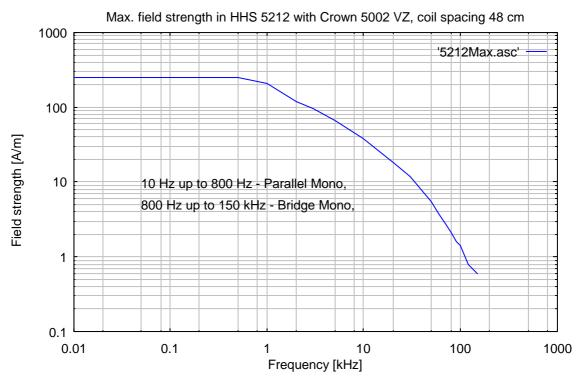
All components can be completely purchased from us. We would combine the components of our own manufacture (Helmholtz coils, Shunt, Monitoring loop) with the best suiting third party components (voltmeter, function generator, power amplifier) and deliver a readily useable system. Training is available if wished.

Alternatively your existing components could be integrated into the system easily. The usage of standard devices allows using them in a large variety of applications not only in the Magnetic field immunity system.

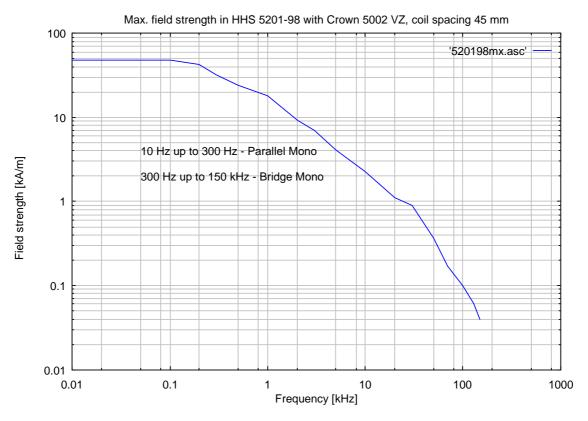
By using standard components the price of the complete system is surprisingly low. Contact us to find the best solution for your needs.















SCHWARZBECK MESS - ELEKTRONIK OHG

An der Klinge 29 69250 Schönau, Germany Phone: +49 6228 1001 Fax.: +49 6228 1003

E-Mail: office@schwarzbeck.de

www.schwarzbeck.de